



THE BMW 2 SERIES ACTIVE TOURER AND GRAN TOURER.



18 Equipment highlights




20 Colour worlds



24 Wheels and tyres



25 Genuine BMW Accessories




FOR EVERYONE TO HAVE FUN.

FOR THE WE IN YOU.



LOVE AT THE FIRST MILE.

DYNAMIC EXTERIOR DESIGN II OPTIONAL 18" LIGHT ALLOY WHEELS II ENLARGED TAILPIPES II OPTIONAL STEPTRONIC DOUBLE CLUTCH TRANSMISSION II OPTIONAL BMW xDRIVE









CONNECTING YOUR WORLDS.

BMW CONNECTED DRIVE SERVICES^{1,2} AVAILABLE FOR SAFETY AND COMFORT II TIME-TO-LEAVE NOTIFICATION II OPTIONAL CONCIERGE SERVICES II REMOTE SERVICES

¹ For further information on BMW ConnectedDrive, particularly regarding the duration of services and associated costs, please visit **www.bmw-ConnectedDrive.co.uk**. ² All BMW ConnectedDrive services require a free BMW ConnectedDrive account.




FULL CHARGE FORWARD.

THE BMW 225xe ACTIVE TOURER WITH INTERNAL COMBUSTION ENGINE AND ELECTRIC MOTOR II INTELLIGENT ENERGY MANAGEMENT FOR EXTRAORDINARILY HIGH EFFICIENCY AND DYNAMICS II 78MPH PURELY ELECTRIC TOP SPEED



HAS EVERYTHING. JUST NOT A BUZZ KILL.

NEW BMW TWINPOWER TURBO ENGINES II OPTIONAL ADAPTIVE LED HEADLIGHTS IN HEXAGONAL DESIGN II NEW KIDNEY GRILLE DESIGN II OPTIONAL WIFI HOTSPOT PREPARATION II OPTIONAL ENHANCED BLUETOOTH WITH WIRELESS CHARGING




HAPPINESS INCREASES WHEN YOU SHARE IT.

THIRD ROW OF SEATS OR A MAXIMUM OF 1820 LITRES LUGGAGE COMPARTMENT VOLUME¹ II IMPROVED SEATING COMFORT WITH STANDARD SEATS II GENEROUS SPACIOUSNESS II OPTIONAL PANORAMIC GLASS SUNROOF

FOR A LIFE WITH A DRIVE.

SPORTY DESIGN OCCUPIES SPACE. THE BMW 2 SERIES ACTIVE TOURER AND GRAN TOURER EXHIBIT EVERYDAY PRACTICALITY WITH DRIVING PLEASURE. THEY OFFER YOU PLENTY OF SPACE FOR YOUR ACTIVE LIFESTYLE WITHOUT HAVING TO GIVE UP ANYTHING: NEITHER THE TYPICAL BMW DRIVING DYNAMICS NOR THE SPORTY AND EXPRESSIVE DESIGN.



■ Standard equipment □ Optional equipment



☐ The electric Panoramic sunroof provides a better view and allows a great deal of light into the interior, lending it a particularly spacious and open ambience. It has an automatic integrated wind deflector, sun protection via heat-reflecting glass and sliding headlining. It also has a slide and tilt function and is conveniently opened and closed via the remote key or one-touch function. Standard for 225xe Sport Premium and M Sport Premium



- ☐ BMW Icon Adaptive LED Headlights include low and high-beam headlights (BI-LED), side lights and indicators.
- LED foglights at the front are very similar to daylight and enable the driver to see better and drive more safely in inclement weather.



- $\hfill\square$ The seven-speed dual-clutch automatic transmission offers smooth gearshifts and outstanding driving comfort, all with low fuel consumption. (Only for 218i and 216d models).
- The six-speed automatic transmission with electronic selector-lever ensures greater driving comfort, smoother gearshifts and low fuel consumption. (Only for 225xe models).



☐ The Reversing Assist camera enables improved orientation when reversing at speeds below 12mph, for example, when parking. It shows the area behind the car on the Control Display. Interactive track lines for measuring distance and turning circles assist you when manoeuvring. Obstacles are marked in colour.



- ☐ Enhanced Bluetooth with wireless charging offers comprehensive telephony with Bluetooth connectivity and the technical capacity for a wifi hotspot.
- ☐ Wifi hotspot preparation enables the connection of mobile devices to the internet via the SIM card installed in the vehicle.2

the internet with the maximum LTE standard. Usage is subject to cost.



- The third row seating, with two individually folding and forwardfacing seats, offers room for two additional passengers. To ensure good access, the second row of seats can be folded forwards with the easy-entry function. (Only available for BMW 2 Series Gran Tourer).
- The through-loading system with rear seat backrests that can be folded down in a 40:20:40 split, guarantees flexibility when transporting bulky objects.



☐ The Head-up Display projects all relevant driving information onto a panel in the driver's field of vision which means they can remain focused on the road.3



☐ BMW Navigation Plus features the latest generation of BMW navigation systems with iDrive 6 (ID6) software. It features a built-in 8.8" touch display and is operated intuitively using either the iDrive Touch Controller, the direct-selection short cut keys, eight favourite buttons or the touchscreen with interactive tiles.4



☐ Driving Assistant Plus provides a clear improvement in safety and comfort. It includes the functions of Driving Assistant plus camera-based Cruise Control with Stop&Go function as well as Traffic Jam Assist.5



☐ Park Assist makes parallel parking easier. The system works by measuring potential spaces while driving past them at a low speed. When a suitable space has been found, Park Assist takes over steering while you are responsible for selecting the correct gear as well as pressing the accelerator and brake.6

Content shown will depend on the equipment options chosen. Further optional equipment is required to display specific items.
 As part of BMW ConnectedDrive, in selected European countries, the system automatically ² The WiFi hotspot preparation fulfils all in-vehicle requirements for use of

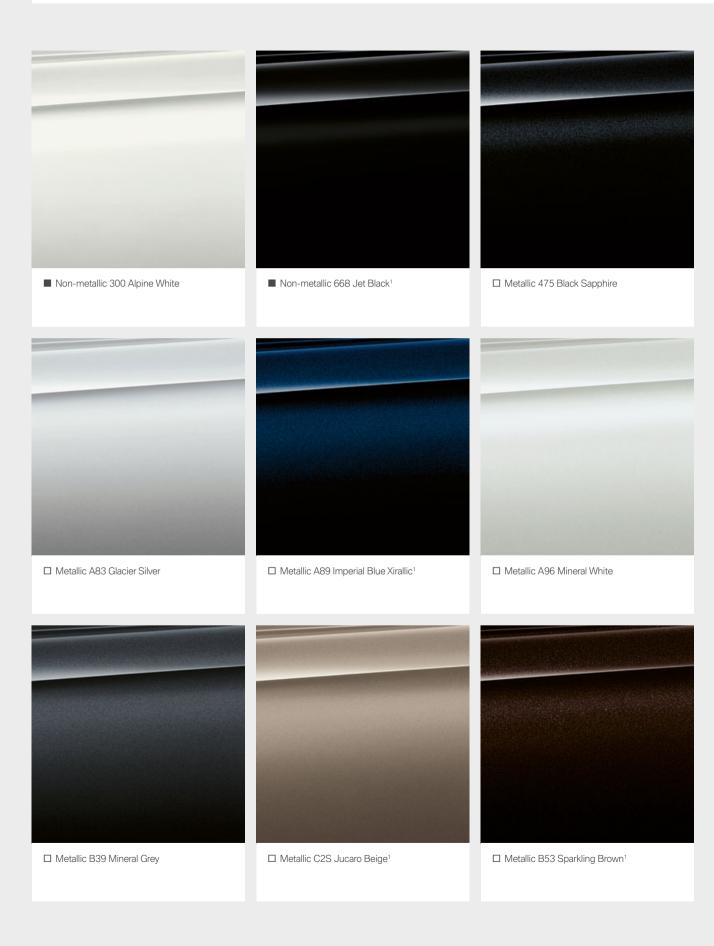
updates maps for three years up to four times per year without incurring licensing fees.

Function may be limited in darkness, fog or bright glare.
 Only available in conjunction with Park Distance Control (PDC) front and rear or

EXTERIOR COLOURS. Equipment 20 | 21

■ Standard equipment □ Optional equipment

☐ Metallic B45 Estoril Blue²

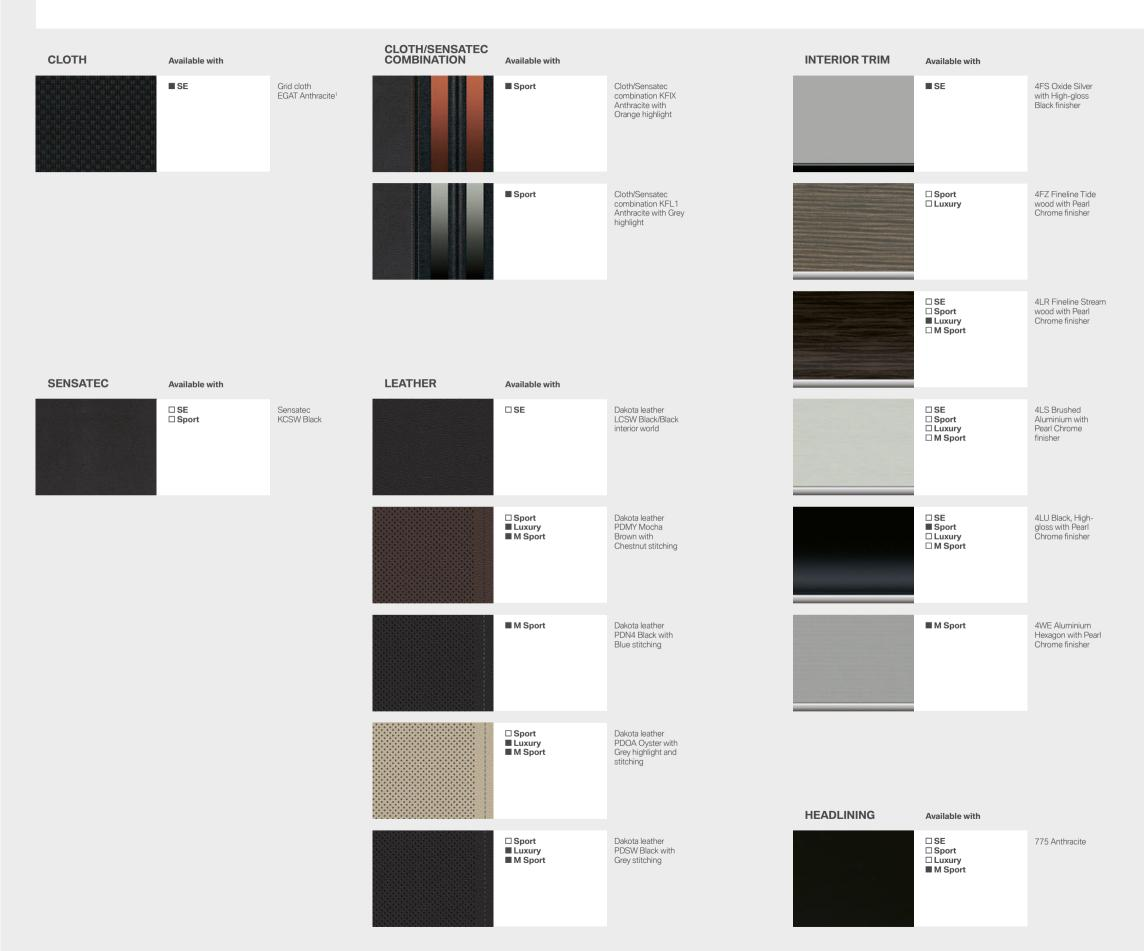




☐ Metallic C10 Mediterranean Blue¹

INTERIOR COLOURS.

■ Standard equipment □ Optional equipment



☐ 18" light alloy Star-spoke style 512 wheels, Orbit Grey, 8 J x 18 with 225/45 R18 run-flat tyres. (Not available for M Sport models).



■ 16" light alloy V-spoke style 471 wheels, Reflex Silver, 7 J x 16 with 205/60 R16 tyres. (Standard for SE models only).



☐ 16" light alloy Double-spoke style 473 wheels, Reflex Silver, 7 J x 16 with 205/60 R16 tyres. (Optional for SE models only).



☐ 16" light alloy Turbine style 472 wheels, Orbit Grey, 7 J x 16 with 205/60 R16 tyres. (Optional for SE models only).



☐ 17" light alloy Double-spoke style 385 wheels, Reflex Silver, 7.5 J x 17 with 205/55 R17 tyres. (Optional for SE models



☐ 17" light alloy V-spoke style 479 wheels, Reflex Silver, 7.5 J x 17 with 205/55 R17 tyres. (Optional for SE models only).



☐ 17" light alloy Multi-spoke style 546 wheels, Reflex Silver, 7.5 x 17 with 205/55 R17 tyres. (Not available for M Sport




☐ 18" light alloy Y-spoke style 484 wheels, Ferric Grey, 8 J x 18, with 225/45 R18 run-flat tyres. (Not available for M Sport models).

GENUINE BMW ACCESSORIES.

■ Standard equipment □ Optional equipment ○ Accessories



O The modern roof box in Black with titanium Silver side panels has a capacity of 420 litres and is compatible with all BMW roof rack systems. Due to the fact that it can be opened from both sides and has triple central locking on each side it is convenient to load and lock for theft protection. BMW roof boxes in other sizes also available



O 19" BMW M Performance light alloy Double-spoke style 766 M wheels in Bicolour matt Black, bright turned.



O BMW Roof Bars allow you to fit a range of items onto the roof of your car, including bike carriers and roof boxes.



O The universal holder is adjustable in terms of size and it is snapped into position into the base carrier of the **Travel & Comfort System** that is available separately. It provides a secure hold for a wide range of Apple and Samsung tablets with Travel & Comfort tablet safety case. It can be rotated through 360°, tilted and fixed in the desired position.



O The durable, anti-slip, water-resistant fitted luggage mat with raised borders on all sides protects the luggage compartment from dirt and moisture.



O The perfectly fitted, all-weather floor mats with a raised border and elegant design protect the front footwell.



O The foldable Compact rear bike rack is light but sturdy and can carry up to 60kg. It can be quickly and securely mounted on the tow ball and transport up to two bicycles or e-bikes. When folded up, it can be stored in the luggage compartment tray, safe from spray and protected in the event of a collision.

BMW 2 SERIES 220i SPORT ACTIVE TOURER:

BMW TwinPower Turbo four-cylinder petrol engine, 192hp (141kW), 18" light alloy Star-spoke style 512 wheels, Sunset Orange metallic paint, Cloth/Sensatec seats in Anthracite with Orange highlight, Brushed Aluminium interior trim with Pearl Chrome finisher.

BMW 2 SERIES 220d xDRIVE M SPORT GRAN TOURER:

BMW TwinPower Turbo four-cylinder diesel engine, 190hp (140kW), 18" M light alloy Double-spoke style 486 wheels, Estoril Blue metallic paint, Dakota leather seats in Black with Blue stitching, Aluminium Hexagon interior trim with Pearl Chrome finisher.

BMW 2 SERIES 225xe SPORT ACTIVE TOURER:

BMW TwinPower Turbo three-cylinder petrol engine and electric motor with a system output of 224hp (165kW), 17" M light alloy Double-spoke style 549 wheels, Glacier Silver metallic paint, Dakota leather seats in Oyster with Grey highlight and stitching, Brushed Aluminium interior trim with Pearl Chrome finisher.

The models illustrated in this catalogue show the equipment and configuration options (standard and optional) for vehicles produced by BMW AG for the German market. Alterations in standard and optional equipment and the configurations available for the different models, as described in this brochure, may differ at the time of printing, or according to the specific requirements of other markets. Your local BMW Retailer is available to provide further details. Part number 01 29 2 466 869 V2. October 2019.

 \circledcirc BMW AG, Munich, Germany. Not to be reproduced wholly or in part without prior written permission of BMW AG, Munich.

 $4\ 11\ 002\ 229\ 21\ 2\ 2019\ CB.$ Printed in Germany 2019.